

NATIONAL HEALTH MISSION

FACT SHEET

MAY 2022

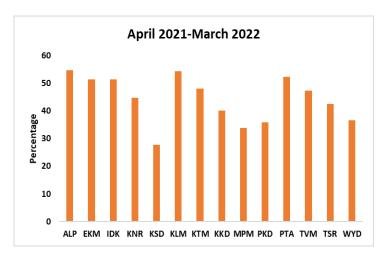
MATERNAL HEALTH FACT SHEET MAY-22

1. Reporting Status in HMIS Portal (APRIL-22)

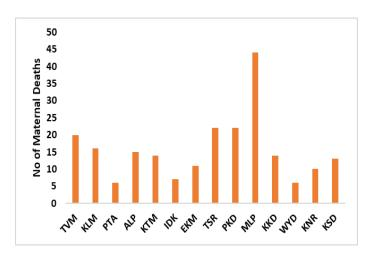
Facility	Reporting Units	Reported	
	Count	Count	%
Total (Except DHQ's)	7118	1201	17
Health Sub Centre	5562	798	14
Primary Health Centre	944	248	26
Community Health Centre	230	51	22
Sub District Hospital	326	79	24
District Hospital	56	25	45

The reporting of data for the month of April is still not complete due to the strike of the Junior Public Health Nurses

3. <u>% of C -Section performed out of total institution delivery</u>



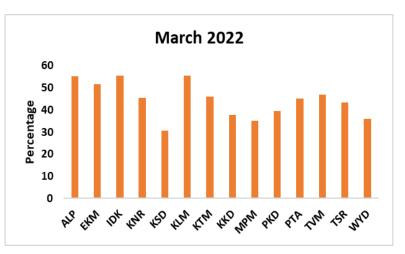
5. Maternal death April 21 – March 22-DHS data



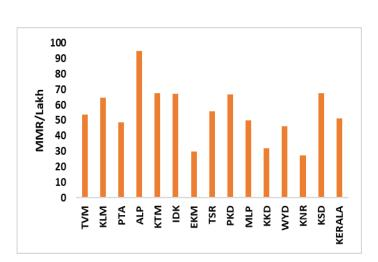
	2. Trimester	Wise Pregnant	Woman registration	(APRIL-21 to	MAR-22)
--	--------------	----------------------	--------------------	--------------	---------

District	Registered	l Trimester		
	Count	Count	%	
KERALA	449833	388996	86	
Alappuzha	20972	18150	87	
Ernakulam	32625	26491	81	
Idukki	12484	10889	87	
Kannur	36006	30010	83	
Kasaragod	24172	21302	88	
Kollam	28995	25353	87	
Kottayam	17992	14550	81	
Kozhikode	44134	39096	89	
Malappuram	96426	86127	89	
Palakkad	40613	35275	87	
Pathnamthitta	10655	8501	80	
Thiruvananthapuram	34923	30258	87	
Thrissur	37006	31016	84	
Wayanad	12830	11978	93	

4. % of C -Section performed out of total institution delivery



6. MMR - April 2021 – March 2022-DHS data



Program Goals and Objective:

Reduction of under five Mortality and Infant Mortality as per the State Goals set under SDG-2030. Improve quality of survival through service process high standardized care path way.

Program achievements:

May 2022	Total Live birth	VBD Screened	VBD positive	P0 Screened	P0 failed	PE Screened	With PE Finding (other than jaundice	0AE screened	Referral	MB Screened	IEM identifies
Trivandrum	1565	1622	68	1586	8	1628	75	1525	9	1598	1
Kollam	884	884	22	864	1	864	1	854	3	864	0
Pathanamthitta	341	339	4	337	3	340	1	315	2	334	0
Alappuzha	711	704	13	738	5	707	0	665	11	741	0
Kottayam	624	624	16	597	10	597	6	597	3	628	1
Idukki	236	233	15	233	6	233	2	233	8	236	1
Ernakulam	677	677	7	653	1	657	14	579	8	692	
Thrissur	1061	1019	38	1006	3	1005	35	640	0	999	0
Palakkad	660	657	16	630	19	634	2	607	40	616	0
Malappuram	1464	1458	22	1088	5	1424	11	1459	2	1338	0
Kozhikkode	1281	1280	13	1281	5	1280	7	1290	19	1321	0
Wayanad	365	365	1	342	2	342	7	342	33	348	0
Kannur	787	772	11	767	3	770	24	755	0	759	0
Kasargod	348	344	9	341	1	344	2	343	11	344	0
TOTAL	11004	10978	255	10463	72	10625	181	10204	149	10818	3

RBSK Screening Status

May-22	0 - 6 yrs Males	0 - 6 yrs Females	6 - 18 yrs Males	6 - 18 yrs Females	TOTAL
Trivandrum	2985	2897	749	1003	7634
Kollam	2526	2421	507	1053	6507
Pathanamthitta	1356	1336	332	462	3486
Alappuzha	1858	1737	124	169	3888
Kottayam	2519	2449	560	907	6435
Idukki	1966	1965	84	86	4101
Ernakulam	1852	1816	85	118	3871
Thrissur	1903	1859	199	272	4233
Palakkad	2257	2250	379	713	5599
Malappuram	3823	3744	430	543	8540
Kozhikode	3804	3473	379	426	8082
Wayanad	3438	3452	919	1308	9117
Kannur	1077	1037	70	78	2262
Kasargod	2056	1954	395	491	4896
TOTAL	33420	32390	5212	7629	78651

Inference:-

* 654977 children are screened under Comprehensive Newborn screening program since June 2018 and 10978 babies were screened in May 2022 – RBSK

* 78651 children were screened as part of RBSK child health screening activity by designated RBSK nurses across the state.

- * SRS (Oct 2021) reported Kerala IMR as 6.
- * Ashadhara details

Hridyam	Status
---------	--------

Total Cases	Registered	Surger	ry Done
434	May-22	47	May-22
1874	2022	448	2022
<mark>3191</mark>	2021	1380	2021
2265	2020	878	2020
3239	2019	941	2019
2186	2018	625	2018

Hemophilia and Haemoglobinopathy patients registered in Ashadhara

DISTRICTS	NO. OF PATIENTS	HAEMOP HILIA	THALASSE MIA	SICKLE CELL ANAEMIA
Trivandrum	166	162	4	0
Kollam	114	114	0	0
Pathanamthitta	45	43	2	0
Alappuzha	122	120	2	0
Kottayam	87	86	1	0
Idukki	54	54	0	0
Ernakulam	255	217	35	3
Thrissur	269	262	7	0
Palakkad	278	175	21	82
Malappuram	280	262	15	3
Kozhikkode	188	156	31	1
Wayanad	696	36	13	647
Kannur	190	160	30	0
Kasaragod	91	64	27	0
Total	2835	1911	188	736

Plan for this quarter:-

* Role out of SAANS, strengthening of community level activities via Ashadhara web portal and Shalabham / web portal.

* Strengthen the Comprehensive club foot management by initiating capacity building activities - LMIS training & Hands-on training planned for selected MLSP nurses and Doctors and DEIC Physiotherapist training.





World No Tobacco Day Observance

Total Programme- 16, Participants - 1547



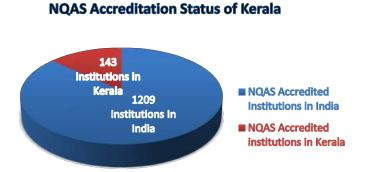
11189 adolescents sensitized via **459** Outreach Programmes

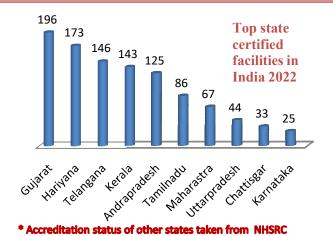
6061 teenagers given Counseling Help

53 Adol Health & Wellness Days and

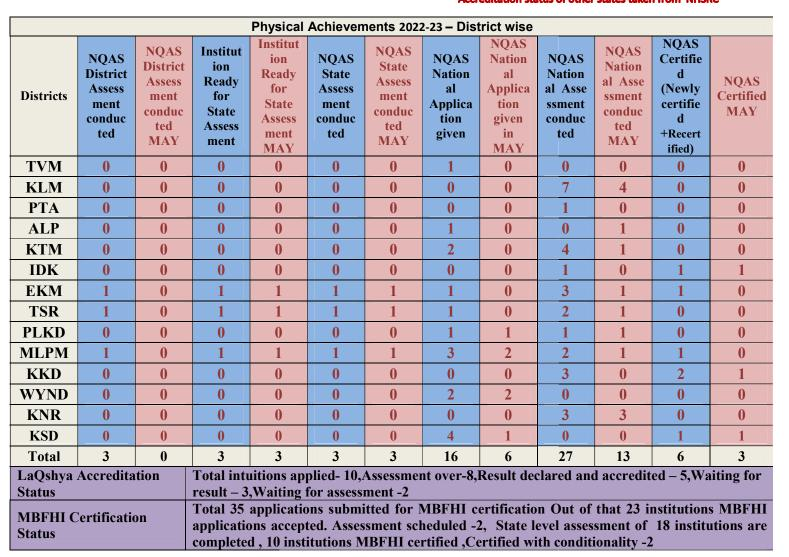
47 Adol Friendly Club meetings

Fact Sheet - Quality Assurance Division NHM – MAY 2022

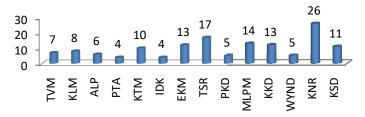




* Accreditation status of other states taken from NHSRC Website



NQAS ACCREDITED INSTITUTIONS



CURRENT ACTIVITIES IN QUALITY ASSURANCE

NQAS surveillance assessments ,National assessments and recertification are being undertaken in the district level.

ASHA & COMMUNITY PROCESS – FACT SHEET – MAY 2022

WHO RECOGNIZED THE EFFORTS OF ASHA WORKERS WITH GLOBAL HEALTH LEADERS AWARD



ASHA 9TH MODULE STATE ToT

Total No. of ASHA	26448		
Rural ASHA	21694		
Urban	4205		
Tribal	549		State Level
No. of ward Health	13349/ 2481		
Review and			
Panchayath Health			
review Conducted			
Total Number of	13749	ALL MARKEN	
WHNSC Meeting			
conducted			

Hamlet ASHA Second Module Training @ Nilabur and Idamalakkudi settlement





STATE TRAINING DIVISION

DEPARTMENT OF HEALTH AND FAMILY WELFARE TRAINING - FACT SHEET - MAY 2022

LMS




TRAININGS CONDUCTED BY STATE TRAINING DIVISION

TRAINING CATEGORY	TILL NOW TOTAL	SESSIONS IN MAY
Total trainings	337	7
Direct trainings	26	2
COVID related trainings	155	0
Online trainings – Live interaction	263	5
NQAS related trainings	50	0
Other department trainings	45	0

TRAININGS AND REACH IN MAY						
TOPIC	SESSIONS	PARTICIPANTS COVERAGE				
Subcenter team training TOT (Direct)	1	34				
Subcenter team training Attappadi (Direct)	1	220				
TOT for Nursing superintendents on LMS course for Nursing assistants	1	40				
Training on store and substore management	1	921				
Training on good dispensing practices	1	423				
Training on DDMS	1	714				
Training on Condemnation	1	816				
The statewide trainings are coordinated by	KICHEW CHCDC	State training division				

are coordinated by KISHFW, SHSRC, State



YOUTUBE CHANNEL KERALA HEALTH ONLINE TRAINING

	PARAMETER	LIFETIME	APRIL	MAY
Subscribe	Total videos uploaded	896	15	17
θ	Subscribers	79201	191	489
Playlist	Playlist created	77	6	3
0	Views	554795	9668	17701
No.	Watch time	38326.4 Hrs	915 Hrs	1745.3 Hrs
littl	Impressions	7208884	181322	282538
	Click through rate	3.0%	2.1%	2.2%

LEARNING MANAGEMENT SYSTEM NATIONAL HEALTH MISSION, KERALA

Equipped to handhold more than 20000 participants at a time in LMS, Able to conduct live session with 1000 participants at a time, Suitable platform for different forms of evaluations.

	LMS PARAMETER	TILL NOW TOTAL	MAY
	Total enrollments	8969	1410
0	Total courses	36	1
	Total number of cohorts	18	18
6	Total number of certificates issued	6557	1235
	Adherence to the course	>90%	>90%
Future	plan - Updation of courses, More courses(E)	(pected upto 90), N	leed-based

trainings, Institutional wise grouping.

CUMULATIVE TRAINING DATA

TRAINING	NUMBER OF TRAINING	BENEFICIARY	PARTNERS	COUNT	MODE
	TRAINING	the second second second second	and the second second second		
Subcenter team training TOT (Direct)	1	Faculties from different categories	Department of health services		34
Subcenter team training Attappadi (Direct)	1	Health care team members form subcenters	Department of health services	1	220
TOT for Nursing superintendents on LMS course for Nursing assistants	1	Nursing superintendents	Training division, NHM, KISHFW	1	40
Training on store and substore management	3	Medical Officers Pharmacist Senior nursing officers Nursing officers	State training division	1	921
Training on good dispensing practices	1	Medical Officers Pharmacist Senior nursing officers Nursing officers	State training division	1	423
Training on DDMS	a	Medical Officers Pharmacist	State training division		714
Training on Condemnation	1	Medical Officers Pharmacist Senior nursing officers Nursing officers	State training division	4	816

Prepared and disseminated training and awareness materials for School reopening for a targer population with a number of 205305 (Teaching staffs – 180507, Nonteaching staffs 24798)

COVID ICU TRAINING DATA

COVID ICU TRAINING DATA



MONTH	DOCTORS	NURSES
OCTOBER	12728	21502
NOVEMBER	12756	21557
DECEMBER	12801	21663
JANUARY	12848	21813
FEBRUARY	12887	21936
MARCH	12913	22020
APRIL	12924	22040
MAY	12927	22049

ACHIEVEMENTS AND CHALLENGES

ACHIEVEMENTS

Started to implement subcenter team training (TOT and First batch training was conducted in Attappadi with great participation. LMS Course faculty trainings was started with the Nursing Superintendents

Conducted online training series for pharmacists

Training toolkit preparation done for general education department

Updated LMS with new courses.

CHALLENGES



Yet to recieve lesson plans of few training divisions. Even after repeated communication no ICU training data from DME side after June 5 and from KSIHFW side after October 20

Need of curriculum planning sittings for program divisions

TRAINING DIVISION



LEARNING MANAGEMENT SYSTEM FACT SHEET - MAY 2022



SALIENT FEATURES OF LEARNING MANAGEMENT SYSTEM

- Can conduct different format of training programs (Live sessions, self paced Open courses, Self paced restricted training programs.
- The enrolled participants can freely view and participate in courses which all are opened for the respective category.
- Highly interactive platform Can form discussion forums within the course; can interact with designated faculty at any time etc.
- Creative assessment methods Can establish more creative assessment methods to the courses or sessions such as quizzes, exams, puzzles, descriptive exams etc.
- Can integrate with live platform with zoom
- Can conduct live session with 1000 participants at a time.
- Good format for accounting and reporting of participants activities

LEARNING MANAGEMENT SYSTEM **GENERAL DATA**

ENROLLMENT STATUS

36 COURSES UPLOAD (4 COVID SPECIFIC, 17 NQAS RELATED TRAININGS, 1 MLSP, 24 NON COVID)

8969 PARTICIPANTS ENROLLED – ENROLLMENT IN PROGRESS

- CAPABLE OF CONDUCTION LIVE SESSIONS WITH 1000 PARTICIPANTS AT A TIME
- MORE THAN 90 % ADHERENCE TO THE SESSIONS IN THIS MONTH
- NEW COURSES UPLOAD (MAY) 1



SL NO	PARTICIPANT CATEGORY	NUMBER OF ENROLLMENTS TILL APRIL	NUMBER OF ENROLLMENTS TILL MAY
1	Doctor/Medical Officer/Specialists	1119	1250
2	Nursing officers	1527	1625
3	Pharmacists	263	285
4	Lab technicians	340	350
5	MLSPs	1794	1803
6	Ministerial staffs	65	66
7	Public health staffs	749	756
8	DVC Staffs	98	98
9	Optometrician	11	11
10	RBSK Nurse	26	26
11	Supportive staff	85	86
12	Palliative nurse	11	11
13	Public relation officers	55	55
14	Quality assurance officers	12	12
15	ASHA Workers	6	6
16	Dietician	3	3
17	Physiotherapist	6	7
18	Radiographer	7	8
19	Dental Hygienist	3	3
20	Dialysis Technician	2	2
21	Medical record Librarian	1	1
22	Dental surgeon	9	9
23	Non medical supervisor	2	2
	Total	7558	8969(Some are not cohorted)
ENR	OLLMENT PROGRESS IN FEBRUARY - MA	IY - 8969 141	O ENROLLMENTS IN

STATUS OF COURSES IN LMS

SL NO	COURSE CATEGORY	NUMBERS	COURSE STATUS		
1	COVID Related Courses	4	All active		
2	NQAS Related Courses	16	All active		
3	Need based trainings	2	All active		
4	Public health law related trainings	2	All active		
5	Child health division trainings	4	All active		
6	Courses for Pharmacist	1	All active		
7	Courses for Medical officers	6	All active		
8	Courses for Nursing officers	2	All active		
9	Courses for Lab technicians	1	All active		
10	Courses for MLSP	1	All active		
11	Courses for Filed staffs	3	All active		
12	Courses for Ministerial staffs	3	All active		
13	Courses for Volunteers	1	Decommissioned		
14	Number of total courses in LMS	36	35 Active 1 Decommissioned		
	Number of New courses in last month	1	All active		
NAME OF NEW COURSES (APRIL)					

Training on court proceedings .

USER LOGIN STAISTICS (PER DAY IN LMS)



CERTIFICATE ISSUED THROGH LMS PLATFORM

APRIL

APRIL - 7558

-		CERTIFICATE ISSUED TILL		
SL NO	COURSE	APRIL	MAY	
1	Infection prevention and control - COVID 19 context	147	176	
2	Short course on COVID 19 management in children	6	9	
3	A short course in NPCDCS	329	427	
4	A short course in COVID 19 management guidelines - Specialty perspective	8	10	
5	Training on the national tobacco control Program	476	571	
6	E Sureksha, Training for Volunteers	198	198	
7	Training on national AIDS control Program	329	436	
8	Training on National Tuberculosis Elimination program	378	461	
9	Training on IDSP	235	301	
10	Training on Kala Azar for Lab technicians	42	47	
11	Training MLSP	1252	1252	
12	Short course on Vector control measures	13	16	
13	Training on NVBDCP	208	250	
14	Training on School health program in Kerala	165	201	
15	Training on national program for control of Blindness and Visual impairment	90	115	
16	Training on National Family Health program and RTI/STI control program.	120	141	
17	Training on National Program for health care of elderly	103	120	
18	Training on FIMNCI	90	116	
19	Training on Mental health programs in Kerala	143	171	
20	Training on MLC issues in PHC/FHC and CHCs	73	100	
21	Training on NLEP	281	362	
22	Training on AMR prevention and awareness	12	23	
23	Training on Diabetes mellitus and hypertension management	38	119	
24	MBFHI assessor training program	Done by division	Done by division	
25	Training on Ashadhara Program	11	144	
26	Training on COTPA for health care workers	138	200	
27	Training on Palliative care program and palliative care services	74	127	
28	Training on Immunization	150	238	
29	Training on Basics of Public health law	13	115	
30	Training on HBYC	10	14	
31	Training on snakebite management	58	153	
32	Training on Pharmacy related laws	9	19	
33	Training on clubfoot management in clubfoot clinics	123	123	
34	Training on RTI procedures and proceedings	0	0	
35	Training on Court proceedings	0	0	
	Total	5322	6557	

TOTAL CERTIFICATE ISSUED TILL MAY - 6557 **CERTIFICATES ISSUED TILL APRIL - 5322** MAY - 1235 CERTIFICATES ISSUED





eSanjeevani - TELECONSULTATION SERVICE, KERALA FACT SHEET - MAY 2022 NATIONAL HEALTH MISSION, KERALA



eSanjevani OPD was initially launched amidst the njeevaniOPD COVID 19 pandemic to enable patient-to-doctor teleconsultation and AB-HWC doctor to doctor consultation enables Hub and Spoke model consultation between doctors in the Main hospital and primary care hospitals.

	STATUS	
\$~~~~~~~~~~~~~~~~~~~~~~~~~~~~~~~~~~~~~	Total consulation	407177
	Total Consultation Duration	41520 hrs 49 min
	Avg. Consultation Duration	6 min 07sec
Š	Avg.Patient Wait Time	4mins 14sees
	Doctors Registered	5552

CONSULTATION COUNT – DISTRICTS WISE

DISTRICTS	MARCH	APRIL	MAY
ALAPPUZHA	722	492	441
ERNAKULAM	1967	1509	1515
IDUKKI	265	168	174
KANNUR	610	507	484
KASARAGOD	126	90	91
KOLLAM	715	634	496
КОТТАУАМ	695	558	505
KOZHIKODE	1312	903	795
MALAPPURAM	674	613	500
PALAKKAD	863	623	654
PATHANAMTHITTA	499	425	302
THIRUVANANTHAPURAM	2063	1571	1350
THRISSUR	1547	1091	1138
WAYANAD	218	178	210
TOTAL	12276	9362	8655

STATUS OF ESANJEE HWC DOCTOR VANI DOCTOR CONSULTATION

SL. NO	DISTRICT	CONSULTATION
1	Thiruvananthapuaram	1926
2	Pathanamthitta	1671
3	Kozhikode	1570
4	Kottayam	1556
5	Alappuzha	1296
6	Kollam	1168
7	Wayanad	1004
8	Malappuram	852
9	Ernakulam	531
10	Thrissur	309
11	Palakkad	274
12	Kasaragod	118
13	Kannur	118
14	Idukki	65

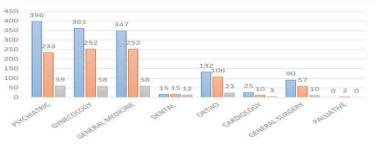
DOCTORS ENROLLED IN LAST THREE MONTHS

	DOCTOR	S ENROLLED	
FEBRUARY	MARCH	APRIL	MAY
160	81	103	77
	MOST & LE	AST UTILIZIN	t
	MARCH	APRIL	MAY
MOST PROMOTING DISTRICTS	Trivandrum, Ernakulam, Thrissur	Trivandrum, Ernakulam, Thrissur	Trivandrum, Ernakulam, Thrissur, Kozhikode
LEAST PROMOTING DISTRICTS	Kasaragod, Wayanad, Idukki	Kasaragod, Wayanad, Idukki	Kasaragod, Idukki, Kannur

CONSULTATION COUNT OF LAST MONTHS OPD WISE COUNT

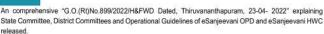
CONSULTATION COUNT OF LAST THREE MONTHS						
SL. NO.	E-SANJEEVANI OPD	MARCH	APRIL		MAY	PERCENTAGE OF INCREASE/DECREASE
1	General OP	5296	4796		5578	7.82%
2	COVID OP	1298	703		758	16.30%
	CONSULTATION	COUNT OF S	PECIALITY	OP - LA	ST THREE	MONTHS
	OPDS	MARCH	APRIL	MAY	PERC	ENTAGE CHANGE
1	PEDIATRICS	1176	1292	901		-3026.32%
P	SYCHIATRIC	396	233	59		-7467.81%
GYNECOLOGY		361	252	58		-7698.41%
GENERAL MEDICINE		347	252	58		-7698.41%
DENTAL		15	15	12	-2000.00%	
ORTHO		132	106	23		-7830.19%
CARDIOLOGY		25	10	3		-7000.00%
GEN	IERAL SURGERY	90	57	10		-8245.61%
	PALLIATIVE	0	2	0		-10000.00%
	TOTAL	1557	3886	125		-9678.62%
ECRP-II AB-HWC DOCTOR TO DOCTOR CONSULTATION STATUS						
E	CRP-II AB-HWC		R TO D		R COI	NSULTATION
1 Procurement completed Districts					14	
	2 Training completed districts				13	
3	3 Consultation started districts					14






ACHIEVEMENTS & CHALLENGES

Achievements





As per G.O.(Rt)No.899/2022/H&FWD Dated, Thiruvananthapuram, 23-04- 2022 First State committee held on 19 May 2022. with the Hon Principle Secretary Health and Family welfare Dr. Rajan N Khobragade and issued meeting minutes to all stake holders.

- Four districts arranged District committee Thiruvananthapuram, Kozhikode, Kannur, Wayanad.
- Seven districts crossed 100 consultations in doctor to doctor consultation

Doctor to Doctor consultation is conducted only from Kannur Medical College and Kottayam Medical College and the rest have not yet started consultation. GOI has strongly instructed to do a minimum consultation from all registered spoke profiles and list

Some UPHCs and MLSPs do not conduct doctor-to-doctor consultations due to internet/infrastructure facility issue. District hub is established only in seven districts-Kottayam, Palakkad, and Malappuram. Idukki, Kannur, Kasaragod Palakkad, and Thrissur are not showing improvement in Dr to Dr consultations.

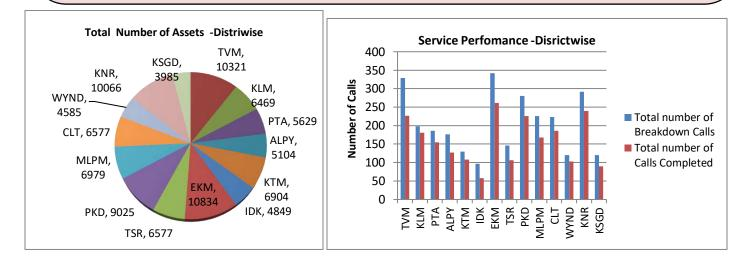
Consultation Many of the eSanjeevani telemedicine specialty OPDs are now vacant owing to the doctors' strike. As a result, many beneficiaries are being veered away from eSanjeevani's specialty telemedicine OPD services

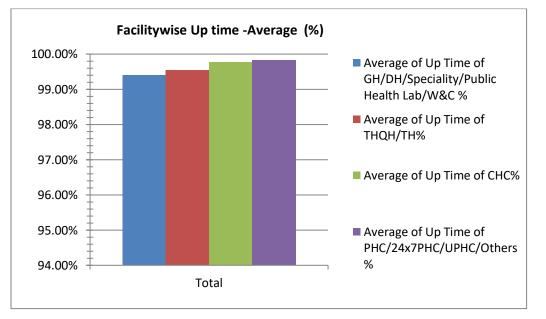
Biomedical Engineering Division

BIOMEDICAL EQUIPMENT MANAGEMENT AND MAINTENANCE PROGRAM

PROGRAM DETAILS

- Breakdown and Preventive of equipment- on-call and on schedule basis
- Periodic and continuous assessment of medical equipment available in all public healthcare facilities.
- Calibration, configuration and undertaking pertaining to all equipment.
- Submission of periodical report on functional status of equipment.
- Supportive role in site-preparation, installation and commissioning, user-training and overall maintenance.





FACT SHEET - IEC/ BCC - MAY 2022

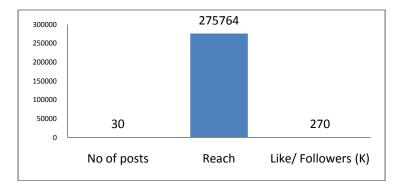
CAMPAIGN

• One day FM campaign in All India Radio in connection with Non Tobacco Day 2022

ACTIVITIES

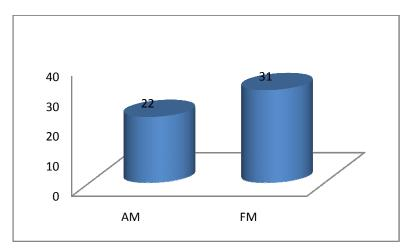
Posters prepared:		1 poster for Health and Wellness, 3 posters for Arogyajagratha Campaign, 8 Posters for Vaccination Drive, 1 Poster for Nurses Day
Videos produced :		1 Video for New treatment facilities of SAT Hospital, 1 Graphical Video for related to awareness messages on Monkeypox, 1 each video for treatment facilities in FHC Thalikkulam and FHC Poozhanad, 1 Signature video for Medical College, Trivandrum
Flyers FB Lives Newsletter	:	Flyer for monsoon diseases 2 FB Lives was conducted 1 for Arogyajagratha and 1 for Health Mela Released the newsletter of Arogyakeralam for the month of May 2022

SOCIAL MEDIA ANALYTICS



No of posts	Reach	Like/Followers (K)
30	275764	270

RADIO HEALTH




No of programs	AM	FM
51	22	31

Health Management Information System & **Reproductive Child Health**

FACT SHEET

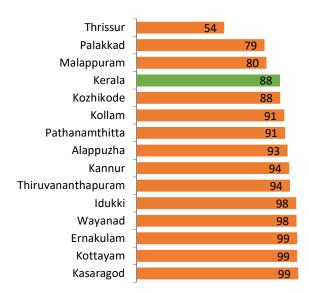
May 2022



Daily Reporting Status in HMIS

In new HMIS, five data items-Hospital OP. Hospital IP, ILI, SARI, Fever greater than 7 days are collected on daily basis.

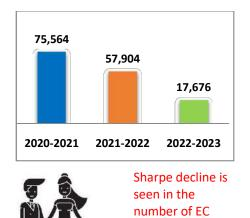
During the month May, around 88% of the institutions in the State reported the daily Hospital data. Kasaragod, Kottayam, Ernakulam, Idukki, Wayanad above 98% of daily hospital data. Among the districts Thrissur (54%), Palakkad (79%) and Malappuram (80%) reported the lowest.



Monthly Data Reporting Status in RCH

Eligible Couples

Number of Eligible Couples **Registered in RCH Portal During April** to May



registered in this

three consecutive

period for the

years

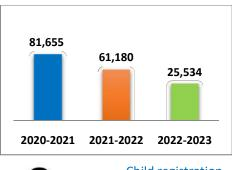
Pregnant Women Registered in RCH Portal During April RCH Portal During April to May to May

79,504 76,913 39,189 2020-2021 2021-2022 2022-2023 Number of PW registered in RCH

portal showed a sharpe dip from 2020 to 2022

Child Birth

Number of Pregnant Women (PW) Number of Child Birth Registered in



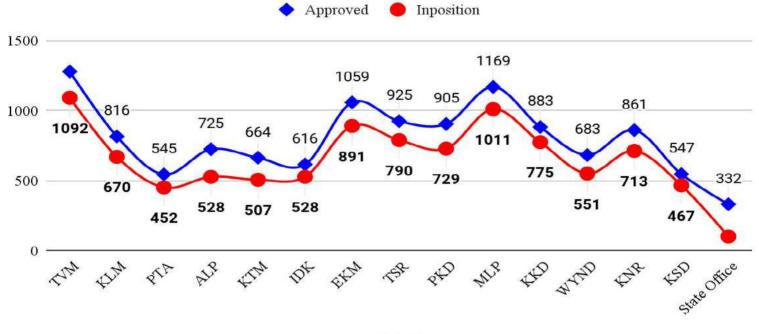


Child registration shows a slight decrease in 2021 when compared to 2020 and a sharpe decline in 2022

Note: While analysing data entry status of April 22 on the HMIS portal and RCH portal are found that service delivery data entry is under reporting.

Human Resource



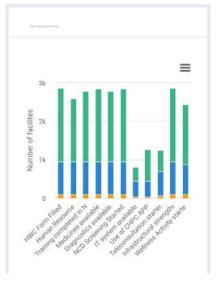


District

	NHM Staff details		
	Administration staff	Service delivery staff	Total
Total Approved	1144	10865	12009
In position	1031	8775	9806
Vacant	113	2090	2203

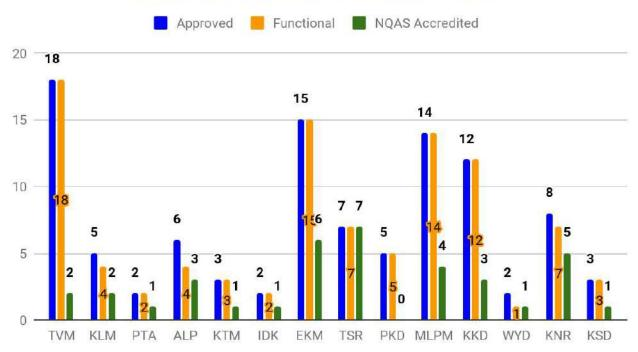
HWC Kerala

Footfall Male : 3,04,50,956	Hypertension screening 87,52,9
SHC-6,33,742 PHC-2,77,38,769 UPHC-20,78,445	SHC-83,068 PHC-77,66,068 UPHC-9,03,833
Footfall Female : 3,64,68,550	Diabetes Screening 52,20,9
SHC-7,13,227 PHC-3,30,73,316 UPHC-26,82,007	SHC-50,133 PHC-46,59,097 UPHC-5,11,724
Footfall Others : 1,56,427	Oral Cancer Screening
SHC-9,321 PHC-1,41,166 UPHC-5,940	SHC-10,674 PHC-1,03,004 UPHC-8,207
Total Footfall : 6,70,75,933	Breast Cancer Screening 70,5
HC-13,56,290 PHC-6,09,53,251 UPHC-47,66,392	SHC-6,141 PHC-62,644 UPHC-1,739
Patients received medicines : 6,39,85,813	Cervical Cancer Screening 56,5
HC-10,90,185 PHC-5,84,03,114 UPHC-44,92,514	SHC-3,398 PHC-52,091 UPHC-1,069
atients availed diagnostic tests : 1,05,35,026	Tuberculosis- Total 1,97,2 screened/referred
SHC-4,71,389: PHC-92,67,647 UPHC-7,95,990	SHC:3,336 PHC-1,89,273 UPHC-4,607
Patients availed tele-consulation 8,86,916 services :	Hypertension - Newly Diagnosed 2,91,1 Patients
SHC-98,404 PHC-7,11,929 UPHC-76,583	SHC-7,510 PHC-2,57,018 UPHC-26,639
Wellness sessions conducted : 46,997	Diabetes Newly Diagnosed Patients 2,03,1
SHC-5,155 PHC-17,328 UPHC-24,514	SHC-4.920 PHC-1.78.838 UPHC-19,419



District	Functional	NQAS Accredited
тум	18	2
KLM	4	2
ΡΤΑ	2	1
ALP	4	3
ктм	3	1
IDK	2	1
EKM	15	6
TSR	7	7
PKD	5	0
MLPM	14	4
KKD	12	3
WYD	1	1
KNR	7	5
KSD	3	1
Total	97	37

National Urban Health Mission Kerala



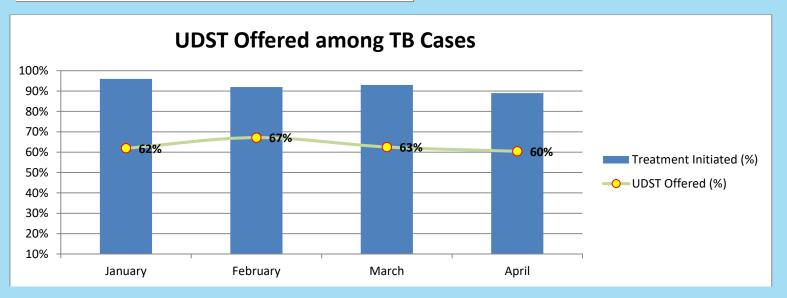


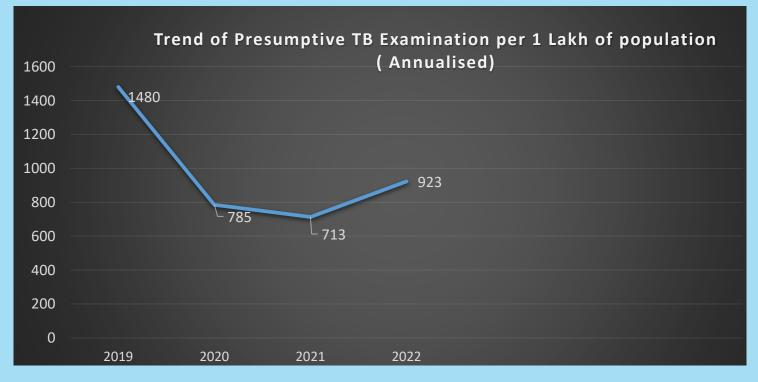
NTEP KERALA

FACT SHEET- MAY 2022

Notification Trend 1750 1500 1500 1250 1000 750 500 500 250 0 January February March April Public Private — Target (Public) — Target (Private)

- Percentage Notification against the Target set by Central TB Division is the only indicator under SDG Goal No.3
- + The request from State level to realistically set the target has been accepted by Central TB Division considering the SNC report to set it as 24000 for the year 2022







IDSP Factsheet MAY 2022

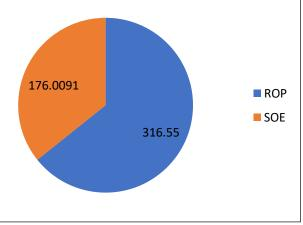
31/05/2022



IDSP Reporting Units						
DISTRIC T	Rus in S form	% of Units Reported	Rus in P form	% of Units Reported	Rus in L form	% of Units Reported
тум	529	100.00	123	100.00	55	100.00
ΡΤΑ	265	99.70	63	99.76	18	100.00
KSD	250	97.24	55	99.82	17	99.71
KKD	435	95.28	101	97.33	26	95.58
PKD	517	100.00	111	99.95	63	100.00
MPM	589	96.64	131	92.48	62	96.61
KLM	439	98.34	86	91.80	28	99.82
TSR	478	95.04	135	98.33	43	94.77
ALP	378	95.91	90	99.78	34	99.85
WYD	204	99.98	45	100.00	29	99.83
IDK	320	100.00	60	100.00	37	100.00
KNR	426	100.00	127	100.00	25	100.00
EKM	431	95.02	131	95.65	41	95.00
ктм	338	95.89	88	66.59	33	94.24
TOTAL	5597	97.68	1346	95.73	511	98.11
Ent	tomologica	Survey	During	The	No. of su	rveys

Entomological Survey During The Month	No. of surveys done
Ινιοπιπ	uone
No of Dengue outbreak Investigations done	1
Dengue related Entomology Surveys	12
No of CG outbreak Investigations done	0
CG related Entomology Surveys	4
Malaria Surveys Done	0
Filaria Night Blood Surveys	0
Kala Azar Related entomology surveys	0
JE Related entomology surveys	0
WNV Related entomology surveys	0
Lyme disease Related entomology surveys	0

IDSP Fund Status as on 31-05-22 ROP- Rs 316.55L & Expenditure-Rs 176.009L & EXP: 55.60%

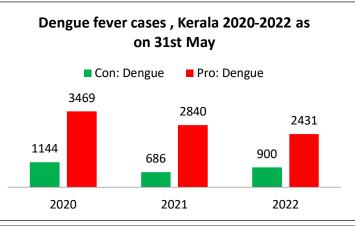


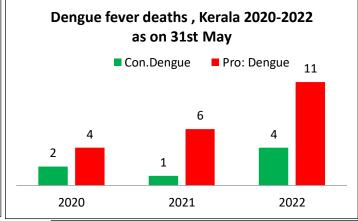
		Dreaks: 6	1 (upto week	(21)
Outbreaks & Total no.of Outbreaks	Affected District	No of OB	No of Outbreaks Lab Confitrmed	Name of the Lab
	IDK	2	2	Analytical Lab Kakkanad
	PKD	2	2	MCH TSR
	ΡΤΑ	1	1	RPHL, PTA
	TVM	2	0	
Food Poisoning	KLM	1	0	
(19)	KNR	3	1	RPHL KNR
15,	ктм	3	0	Govt Food Analytical La KTM
	ALP	1	1	NA
	МРМ	1	1	NA
	WYD	3	3	MDC lab KWA lab, Kalpetta
Kala-Azar (VL) (2)	TSR	2	2	MCH TSR
	PKD	1	1	NIV ALP
Noro virus (2)	WYD	1	1	NIV ALP
Sus Typhoid (1)	EKM	1	1	RPH EKM (Culture neg)
KFD (1)	WYD	1	1	DPH Bathery
Diphtheria (1)	EKM	1	1	SPH TVM
Lyme Disease (1)	TSR	1	1	NIV B'lore
WNV (2)	TSR	2	2	NIV ALP
Mumps (1)	WYD	1	1	NIV ALP
Leptospirosis (1)	KSD	1	1	Fr. Muller's Hospital
Sus. Hep A (1)	MPM	1	1	GMC Manjeri
Hepatitis B (1)	EKM	1	1	RPH Lab
(L)	EKM	4	2	RPH EKM
ADD (8)	ккр	1	1	Regional Analytical Lab kkd
	KLM	3	2	PHL KLM, GMC KLM
	TVM	3	3	SPH TVM
Dengue Fever (7)	PKD	2	2	Private Hospital, DH PK
	ALP	1	1	PHL, ALP
	EKM	1	1	RPH EKM
	TSR	3	3	GMC TSR
Shigella (6)	KSD	1	1	GMC CLT
	KKD	2	1	GMC CLT
Chicken Pox (1)	IDK	1	0	
Gastro Enteritis (3)	TVM	3	0	
HFMD (1)	MPM	1	1	NIV ALP
Brucellosis (1)	тум	1	1	Vellarada veterinary hospital
Fever (1)	EKM	1	1	GMC, EKM

Dengue & Food Poisoning outbreaks are being Reported

IHIP implementation Status: Started since 2019 March, Training completed. Awaiting Sanction for further action

NVBDCP Factsheet MAY 2022







105

95

10 1 12

0 0 0

111117

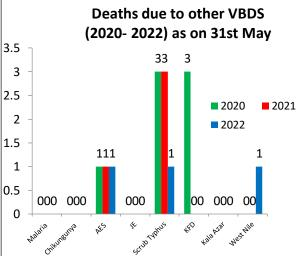
29

0 1

03

 $0 \ 0 \ ^{10}$

0 0 1



Malaria	hikinginia Ats	F Scrub Wan	5 Kala Kr	> ^	W ² W ^{est We}	0 —	00 000	0(h ^{E5} *			
	NVBDCP F	und Statu	s as on		Elin	nination o	f VBDs Tar	gets and	achievements		
R	32 ROP- Rs 1404.	1-05-22 88L & Expe	enditure-	Sl.No	Indicator	Та	arget	Achiev	vementin 2021	Ac	hievement in 2022
		& EXP: 29		1	Malaria indigenous cases	Zero in a	all districts	One indi	genous case (KKD)	z	ero in all districts
				2	Malaria death	Zero	death	One	death (KLM)		Zero death
	70%	30%		3	Malaria- Annual Parasite Incidence(API)		in all sub ntres	API less t	han one in all sub centres	API le	ess than one in all sub centres
				4	Malaria-Annual Blood Examination Rate(ABER)	ABEI	R= 10%	only 3.09	% (9 month target 7.5%)		Reports awaited
SDG: Targe	t year for District wise	Elimination of Vec	tor borne diseases in:	SI.No	Indicator		Targ	jet	Achievement in 2	2021	Achievement in 2022
Target year	Malaria	L.Filariasis	Kala azar	5	Lymphatic Filariasis- N rate in each site of all		Less than 1		Already achieve	ed	Already achieved
2021-22	PTA, KTM, ALP, EKM, IDK	KLM, KTM	TVM, PTA, ALP, KTM, IDK, PKD, WYD, KSD		districts						
2022.22	TVM, KLM, WYD,	PTA, IDK, WYD, TVM,		6	Transmission Assessme outcome	ent survey	Completion & III in 11 distri	endemic	PKD & MPM distr qualified for TA		TAS I is planned in PKD & MPM
2022-23	MPM	EKM, TSR, KKD, KNR	KLM, EKM, KKD	7	L.F-Morbidity Manage Disability Prevention (100	%	9.61%		Reports awaited
2023-24	TSR, PKD	ALP, KSD	Nil								
2024-25	KSD, KNR, KKD	Nil	KNR, TSR, MPM	8	L.F- Hydrocelecto	omy	100	%	90%		Reports awaited
2025-26	Nil	Nil	Nil				<1/1000	0 Block	<1/10000 bloc	k	<1/10000 block
2026-27	Nil	PKD, MPM	Nil	9	Kala azar : No. of cases	per block	popula		population		population

NLEP – FACT SHEET MAY 2022

No of cases on treatment

55

65

77

49

30

10

22

SDG-ACHIEVEMENT UNDER NLEP APRIL 2022

SDG TARGET	Reduce the PR from 0.2/10000 to <0.1	Reduce Child cases of leprosy from 1.17/million to < 0.6/million.	deformity	
ALP	0.06	0.00	0.00	0
KLM	0.05	0.00	0.36	0
KKD	0.22	0.31	0.31	0
PLKD	0.26	0.00	1.02	0
TVM	0.20	0.58	1.73	0
MLP	0.13	1.16	0.00	0
PTA	0.06	0.00	0.00	0
TSR	0.09	0.61	0.31	0
WYND	0.11	1.17	0.00	0
KNR	0.13	0.00	1.13	0
EKM	0.10	0.58	0.87	0
IDK	0.07	0.00	2.58	0
KSGD	0.14	1.28	0.64	0
ктм	0.04	0.48	0.00	0
STATE	0.13	0.45	0.62	0

HIGH ENDEMIC DISTRICTS

	PE	3	М	IB	То	tal
CASES	April 2022	cumulat ive	April 2022	cumula tive	April 2022	cumula tive
No: of New Case Detected	11	54	30	362 (79%)	41	416
No: of Deformity Gr.II Cases	0	0	0	22(100 %)	0	22
N: of Child Cases	1 (Trivandrum)	12	0	7 (39%)	1 (Trivandr um)	18
No. of Female Cases	10	49	9	67(63 %)	19	106
No. of SC Cases	2	13	2	12 (52%)	4	23
No. of ST Cases	6	18	3	24 (67%)	9	36
Prevalence Rate			0.13			

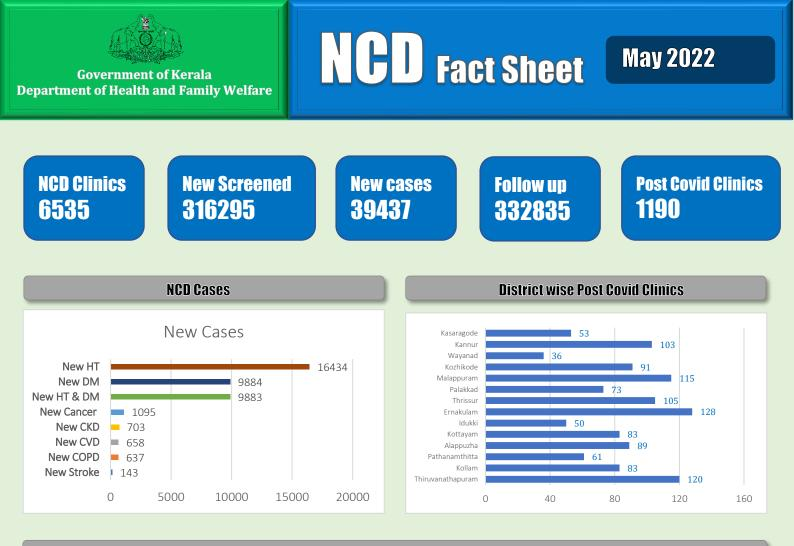
C	DISTRIC WISE A (April	CD&RS- REI 2022)	PORT
Name of District	Cases Started MDT	Name of District	Cases Started MDT
TVM	23	TSR	17
KLM	6	PLKD	60
РТА	5	MLP	19
ALP	8	KKD	14
КТМ	3	WYND	5
IDK	4	KNR	23
EKM	5	KSGD	16
	TOTAL		208

Cases on Treatment April 2022

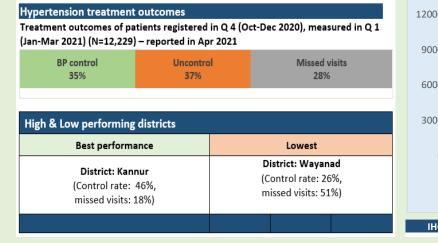
		Name of District
DISTRICT	CASES	
тум	69	
KLM	15	Kozhikode
РТА	7	Thiruvananthapuram
ALP	14	
КТМ	9	Palakkad
IDK	8	
EKM	33	Malappuram
TSR	28	Kannur
PLKD	77	
MLP	57	Wayanad
KKD	71	Kasaragod
WYND	9	
KNR	35	'Balamithra' in
KSGD	22	Child Developme
STATE	454	

Balamithra' inaugurated by Hon. Minister for Health & Family Welfare, Women & Child Development Shri. Veena George on April 29th 2022 at Pathanamthitta district.





India Hypertension Management Initiative (IHCI)





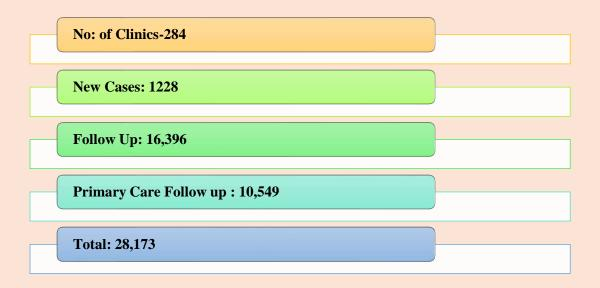
IHCI District Wise Performance

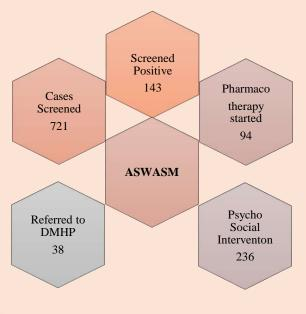
	Total	estimated	& Q 2 2	021 generated in Q			
District	Registrations	hypertensives registered	BP control (%)	BP uncontrol (%)	Missed visits (%)	# <u>of</u> HWCs implementing IHCl	Total registrations at HWCs
Phase 1 districts							
Trivandrum	145630	25.78%	27	30	43	NA	NA
Thrissur	125947	26.53%	27	33	40	NA	NA
Kannur	94492	30.85%	41	39	10	NA	NA
Wayanad	31,730	24.11%	43	25	18	NA	NA
					N		
Kollam	13944	4.41%	20	34	45	NA	NA
Allepey	30724	10.19%	33	43	24	NA	NA
Ernakulam	12111	1.96%	19	29	52	NA	NA
Kazhikade	2783	0 71%	23	53	15	NΔ	NΔ

State NCD Division, Directorate of Health Services Kerala

Mental Health Programme Factsheet May 2022

Monthly Clinic Details



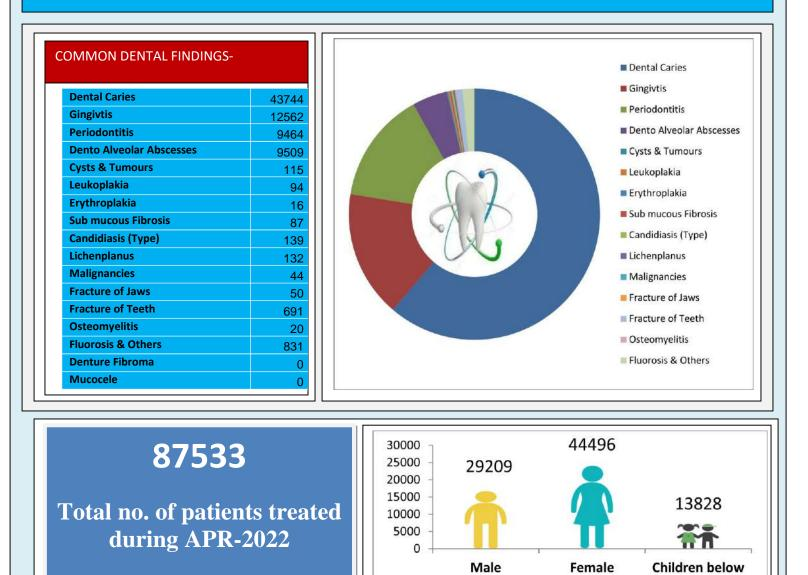


ASWASAM till Date Screened: 65,146 Positives: 12,090

Targeted Interventions Sampoorna Manasikaarogyam

FHC: 441 New Cases: 19,769 Total cases 27,628

Fact Sheet of National Oral Health Programme (NOHP) APR 2022





TREATMENT PROCEDURES (ORAL SURGERY)	12681
CONSERVATIVE PROCEDURES	11604
PERIODONTIC PROCEDURES	1941
PROSTHODONTIC PROCEDURES	353
ORTHODONTIC PROCEDURES	211
PAEDODONTIC PROCEDURES	6262
RADIOLOGY	5687
OUT REACH ACTIVITIES	5

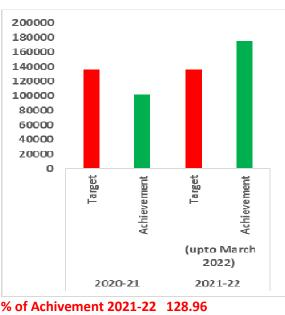
13 years

National Programme for Control of Blindness and Visual Impairment

Cataract Surgeries 2022-23

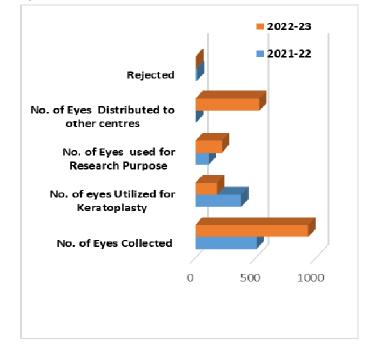
Catar	Cataract Surgeries District Level								
	202	2021-22 202							
Year		-	(upto Ap	oril 2022)					
Name of District	Target	Achievement	Target	Achievement					
Thiruvananthapuram	13500	18215	13500	2165					
Kollam	10700	10280	10700	945					
Pathanamthitta	4900	10236	4900	1115					
Alappuzha	8700	9730	8700	989					
Kottayam	8000	14586	8000	1447					
Idukki	4500	2448	4500	201					
Ernakulam	13520	24888	13520	2498					
Thrissur	12700	6773	12700	576					
Palakkad	11400	11093	11400	1226					
Malappuram	16700	18910	16700	1214					
Kozhikkode	12600	16700	12600	1404					
Wayanad	3300	2888	3300	302					
Kannur	10300	23642	10300	1938					
Kasargod	5300	5147	5300	336					
Total	136120	175536	136120	16356					

State Level

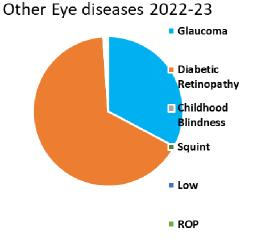


% of Achivement 2022-23 upto April 12.01 %

Eye Bank Performance



Other Eye Diseases	2021-22	2022-23
Glaucoma	6608	776
Diabetic Retinopathy	13338	1553
Childhood Blindness	1	1
Squint	84	9
Low	32	0
ROP	95	3

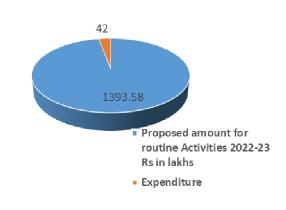


Eye Bank Performance		
Year	2021-22	2022-23
No. of Eyes Collected	937	135
No. of eyes Utilized for		
Keratoplasty	179	11
No. of Eyes used for Research		
Purpose	219	35
No. of Eyes Distributed to other		
centres	532	89
Rejected	7	0

Proposed 2022-23

Total amount Proposed including routine activities: Rs : *1393.58* Lakhs

Expenditure upto 30.04.2022 Rs 42 Lakhs



NATIONAL PROGRAMME FOR PREVENTION AND CONTROL OF DEAFNESS - NPPCD

FACT SHEET



Basic Information

Year of Implementation : 2015, District Nodal Centers – 14 (1 per Dist), Extension Centers – 53 Institutions Phase 1 - 28 Institutions, Phase 2 - 19 Institutions, Phase 3 - 6 Institutions (GH-14, DH-15, TH/THQH-38)

Equipment Details

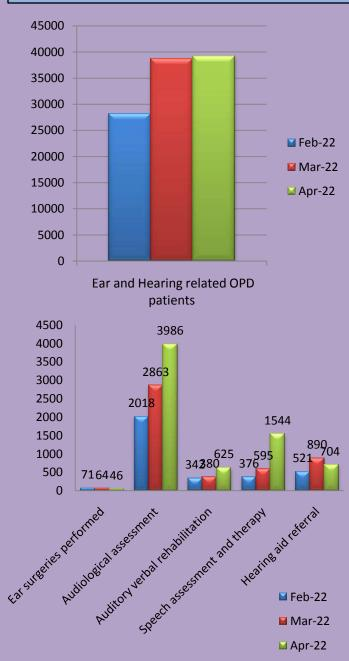
Supply in progress

1. BERA Room (9) and Speech Therapy Room(4) - DNCs

2. Sound Treated Cubicle (28) - Phase-1

Administrative Sanction given

- 1. ENT Operating Microscope (3) Phase 3
- 2. Micro drills with Burr Heads (10) Phase 3
- 3. Micro Ear Surgery Instruments(10) Phase 3
- 4. Sound treated Cubicle (19) Phase 2



ROP Approval (2021-22) – Rs 384.58 Lakhs

Ear Care Screening Camps @ selected H&WCs - Rs 10.08 Lakhs

Procurement of Equipments - Rs 269.50 Lakhs

IEC/BCC – Rs 48 lakhs (Rs 28 L for Dist)

Recruitment of Audiologists - Rs 57 lakhs

Achievement

NPPCD Kerala is a member of the WHOs World Hearing Forum for the period of 2021-2023

Expenditure

Utilised Unutilised

4%

96%

Audiologist in Extension centers



Constraints

 BERA room for District Centres – work interrupted due to cost escalation from Rs 3L to Rs 4.13L. (Additional funds of Rs 21 Lakhs is required)
Posting of Staff Nurse - sedation issues during BERA test in infants.
HR Vacancies in the districts - Audiometric Assistant (2 Nos) and Instructor for Young Hearing

Impaired (1 No).

						C	ORT	Fact	She	eet										
		Dat	a on D	iarrł	noea	al Di	seas	ses F	rom	n 01.	05.2	2022	ТО	31.0)5.2	022				
	Dise	eases															1			
Districts	ADI	2			Chc	lera			Тур	hoid			Shi	gella			Nor	0		
	SC	SD	CC	CD	SC	SD	CC	CD	SC	SD	CC	CD	SC	SD	CC	CD	SC	SD	CC	CD
TVM	0	0	4368	0	0	0	0	0	0	0	0	0	0	0	0	0	0	0	0	0
KLM	0	0	1844	0	0	0	0	0	8	0	0	0	0	0	0	0	0	0	0	0
PTA	0	0	900	0	0	0	0	0	4	0	0	0	0	0	0	0	0	0	0	0
IDK	0	0	1133	0	0	0	0	0	3	0	0	0	0	0	1	0	0	0	0	0
KTM	0	0	1695	0	0	0	0	0	1	0	0	0	0	0	0	0	0	0	0	0
ALP	0	0	1895	0	0	0	0	0	2	0	0	0	0	0	0	0	0	0	0	0
EKM	0	0	4963	0	0	0	0	0	17	0	1	0	0	0	0	0	0	0	0	0
TSR	0	0	3561	0	0	0	0	0	0	0	2	0	0	0	1	0	0	0	0	0
PKD	0	0	3532	0	0	0	0	0	11	0	0	0	0	0	0	0	0	0	0	0
MPM	0	0	8802	0	0	0	0	0	0	0	0	0	6	0	3	0	0	0	0	0
KKD	0	0	6050	0	0	0	0	0	6	0	0	0	3	0	15	0	0	0	0	0
WYD	0	0	2405	0	0	0	0	0	22	0	0	0	0	0	0	0	0	0	0	0
KNR	0	0	6109	0	0	0	0	0	1	0	0	0	0	0	0	0	0	0	0	0
KSD	0	0	2281	0	0	0	0	0	1	0	0	0	0	0	3	1	0	0	0	0
TOTAL	0	0	49538	0	0	0	0	0	76	0	3	0	9	0	23	1	0	0	0	0

SC*-Suspected cases. SD*-Suspected Death. CC*-Confirmed Cases. CD*-Confirmed Death

		1	OUTBREAKS
Out Breaks	Dist:	No of OB*	Activities
Food Poisoning	TVM PTA ALP KTM TSR PKD MPM KKD WYD KNR	1 1 2 2(Death- 1) 1 2 1 3	Food Sample collected and sent to food analytical lab for Analysis,Water Sample collected for test. 1.RRT team visited the area and investigation started 2. Joint inspection conducted with Food safety Department 4. Health Education classes conducted in the area 5. ORS distributed 6. House to House survey done.
Total		15	
ADD	KLM EKM KKD	2 1 1	ADD & Fever surveillance ORS Distribution Chlorination Health education
Total		4	

	TSR	2	Drinking boiled and cooled water, not sharing food and utensils,
SHIGELLA	MPM	1	cleaning of
	KKD	1	plates and vessels with soap disinfection of common surfaces
	KSD	1(Death-	,proper hand
		1)	washing before and after food and after using toilet.
Total		5	

OB* OUTBREAK

NATIONAL VIRAL HEPATITIS CONTROL PROGRAM ദേശീയ വൈറൽ ഹെപ്പറ്റൈറ്റിസ് നിയന്ത്രണ പരിപാടി



FACT SHEET

	April	2021 to Mar	ch 2022	April-2022				April 2021 to March 2022			April-2022		
Sl.No	Screened	Positive	Added to Treatment	Screened	Positive	Added to Treatment	Sl.No	Screened	Positive	Added to Treatment	Screened	Positive	Added to Treatment
TVM	21814	287	450	2891	26	36	ТУМ	20080	109	106	2283	16	17
KLM	36716	186	3	5266	30	1	KLM	26572	37	0	856	5	0
PTA	6219	113	35	663	16	4	РТА	3216	2	3	470	0	0
ALP	22861	202	33	4032	21	1	ALP	22969	145	57	3927	31	8
КТМ	17144	132	69	1636	18	7	КТМ	17927	62	16	1620	5	5
IDK	5779	31	0	573	6	0	IDK	2749	2	0	437	0	0
EKM	18580	96	4	2571	20	1	EKM	17141	73	14	2550	10	2
TSR	28177	130	39	3131	14	7	TSR	22096	32	25	3129	8	1
PKD	12385	73	12	2811	20	1	PKD	10569	13	1	2319	2	2
MLP	18518	56	6	2077	11	0	MLP	18146	23	6	2005	3	0
WYD	4783	48	2	260	3	2	WYD	4220	8	0	231	0	0
KKD	14588	170	17	1459	20	9	KKD	9917	74	34	1329	6	5
KNR	30707	70	23	2714	6	2	KNR	29588	38	12	2584	3	2
KSD	7036	15	4	1224	2	0	KSD	5697	3	2	894	0	0
Total	245307	1609	697	31308	213	71	Total	210887	621	276	24634	89	42

	<u>NVHCP Treatment Centres Functioning Status</u>						
Sl N o	District	Name of Treatment Centre	Functioning / Not Functioning	Remarks			
1	Thiruvananthapuram	Govt. Medical College Trivandrum	Functioning				
1	Thiruvananthapuram	General Hospital Trivandrum	Functioning				
2	Kollam	District Hospital Kollam	Functioning				
3	Kollam	Govt. Medical College Kollam	Functioning				
4	Pathanamthitta	General Hospital Adoor	Functioning				
5	Alappuzha	General Hospital Alappuzha	Functioning				
6	Alappuzha	Govt. Medical College Alappuzha	Functioning				
7	Kottayam	General Hospital Kottayam	Functioning				
8	Kottayam	Govt. Medical College Kottayam	Functioning				
9	Idukki	District Hospital Thodupuzha	Functioning				
10	Idukki	Govt. Medical College Idukki	Not Functioning				
11	Ernakulam	General Hospital Muvattupuzha	Functioning				
12	Ernakulam	GH Ernakulam	Functioning				
13	Ernakulam	Govt. Medical College Ernakulam	Functioning				
14	Thrissur	General Hospital Thrissur	Functioning				
15	Thrissur	Govt. Medical College, Thrissur	Functioning				
16	Palakkad	District Hospital, Palakkad	Functioning				
17	Palakkad	Govt. Medical College, Palakkad	Not Functioning				
18	Malappuram	District Hospital, Perinthalmanna	Functioning				
19	Malappuram	DH Tirur, Malappuram	Functioning				
20	Malappuram	Govt. Medical College, Malappuram	Functioning				
21	Wayanad	General Hospital, Kalpetta	Functioning				
22	Kozhikode	General Hospital, Kozhikode	Functioning				
23	Kozhikode	Govt. Medical College, Kozhikode	Functioning				
24	Kannur	District Hospital, Kannur	Functioning				
25	Kannur	Government Medical College, Kannur	Functioning				
26	Kasargode	General Hospital Kasargode	Functioning				
Tota	al Number of Treatment Centres			27			
Tot	al Number of Treatment CentresFunc	tioning		25			
Tot	al Number of Treatment Centres Star	ted treatment		25			
Tota	al Number of Treatment Centres Not	Functioning		2			
Tot	al Number of Treatment Centres Fund	ctioning but no Treatment Started		0			

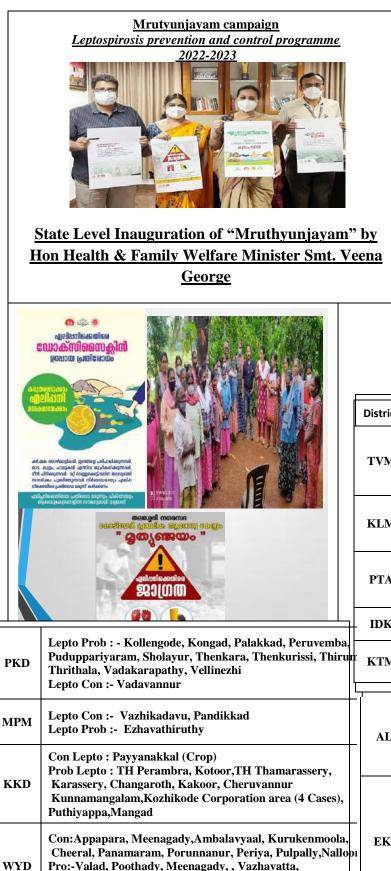


FACT SHEET

511 Health institutions having the facility to give Anti Rabies Vaccine &41 Health institutions having the facility to give Anti Rabies Serum.

Monthly Animal Bite Report

			021-22 to March 2022	Anril	l -2022	
Sl. No.	Districts	tricts April 2021 to March 2022 Dog Bite Cat Bite Cases Cases Cat Bite Cases		Dog Bite Cases Cat Bite Ca		
1	Thiruvananthapuram	33165	28558	4028	3464	
2	Kollam	24716	25395	2607	2635	
3	Pathanamthitta	12120	9655	2077	928	
4	Alappuzha	17699	19164	2056	2030	
5	Kottayam	11793	16872	2035	1810	
6	Idukki	8073	3271	404	333	
7	Ernakulam	24193	33952	2496	3165	
8	Thrissur	15389	22745	3334	3605	
9	Palakkad	28793	26249	3144	2488	
10	Malappuram	9196	52914	1311	5153	
11	Kozhikkode	13730	38396	1999	4465	
12	Wayanad	7656	9382	923	907	
13	Kannur	17920	38010	1636	3301	
14	Kasargode	9612	12445	972	1105	
	Total	234055	337008	29022	35389	



KNR

KSD

Lepto suspected cases and Deaths May 2022

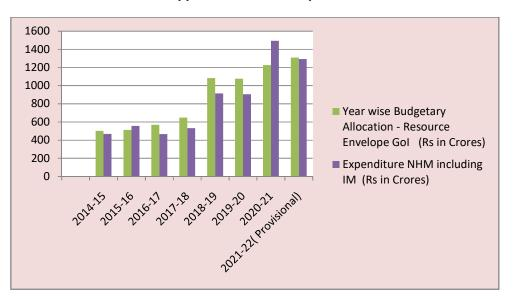
	Sus		Con	
	С	D	С	D
TVM	105	18	73	0
KLM	24	4	36	0
PTA	17	3	110	3
IDK	27	1	5	0
KTM	62	5	35	1
ALP	44	6	93	5
EKM	157	9	95	0
TSR	50	3	15	0
PKD	52	8	16	2
MLP	16	1	35	0
KKD	83	6	25	0
WYD	117	2	40	1
KNR	27	0	5	0
KSD	9	0	28	0
Kerala	790	66	611	12

	District	Lepto cases reported area (Con & Prob)		
aa oordenjadi greneg uduelegend olgu utaad orite suladiagend dae ugebergend oldensome, salo	TVM	LEPTO CON:- Aruvikkara ,Bharathanoor , Cherunniyoor, Chirayinkeezhu, Kilimanoor, Kunnathukal, Mukkola, Navaikulam, Pangappara, Perumkadavila, Thampanoor , Vattiyoorkavu , Vellanad, Vellarada LEPTO PROB:-Varkala,Aryanad,Thiruvallam		
Benediterans and Analysis and A	KLM	LeptoProb:-Chavara, Thalaoor;Lepto Con:-Chavara, Thalavoor, Edamulakkal Lepto Con :-elamad2, Veliyam, Soorand south, Alayaman2, Thrnmala,Parippally, Karavaloor2, Yeroor 2, Thalachira		
	РТА	Prob Lepto:- Kalooppara Lepto Con:- PTA Municipality, P.Thekkekara,Niranam Malayalappuzha , Chittar,Thannithodu, Kadapra,Koodal, Chittar,Pramadom, Mylapra , Kanjettukara		
	- IDK	Con.Lepto-Kattappana, Arakulam, Karimkunnam Prob Lepto- Alakode, Vandiperiyar, Karimannoor		
Lepto Prob : - Kollengode, Kongad, Palakkad, Peruvemba, Puduppariyaram, Sholayur, Thenkara, Thenkurissi, Thirur Thrithala, Vadakarapathy, Vellinezhi Lepto Con :- Vadavannur	^I KTM	Con.Lepto-T V puram ,Athirampuzha,Thalayazham,Udayanapuram Prob lepto- Kaduthruthy, Aymanam, Arpookara, kooropada, Vellavoor,kottayam mun.,Ettumanoor,Udayanapuram,Elikulam		
Lepto Con :- Vazhikadavu, Pandikkad Lepto Prob :- Ezhavathiruthy		lepto- Nedumudi,Punnapra south,Panavally, Kainakary, Chunakara,Pulincunnu,cherthala (m),cherthala south,Kavalam,Muhamma,Chambakulam,Haripad,Thazhakara,Alapp		
Con Lepto : Payyanakkal (Crop) Prob Lepto : TH Perambra, Kotoor,TH Thamarassery,		uzha (M), Purakkad, Pro. Lepto: Alappuzha (m),nellamperoor,		
Karassery, Changaroth, Kakoor, Cheruvannur Kunnamangalam,Kozhikode Corporation area (4 Cases), Puthiyappa,Mangad	EKM	Prob Lepto : Kavalangad, Udayamperoor , Paipra, Koovapady, Sreemoolanagaram, Keezhmad, Perumbavoor, Kottuvally, Ayavana,		
Con:Appapara, Meenagady,Ambalavyaal, Kurukenmoola, Cheeral, Panamaram, Porunnanur, Periya, Pulpally,Nalloo Pro:-Valad, Poothady, Meenagady, , Vazhavatta, Moopainad, Chethalayam, Kurukenmoola, Ambalavayal, Padinjarathara,Meppady		Muvattupuzha, Chengamanadu, Pothanikkad, Vengola Vengoor, Asammannoor, Kochi Corporation(Edakochi, W & C Mattanchery) Conf Lepto : Elenji, Kunnathunadu, Perumbavoor, Kadamakudy, Vengoor, Elamkunnapuzha, Keezhmad, Kochi Corporation(W & C Mattancherry, Kuthappady)		
Probable Lepto - Cheruthazham, Thripangottur Confirme Lepto - Kannur Corp, Peravoor	TSR	Leptospirosis suspect - Naduvilkara ,Aloor,Mukundapuram ,Kodungallur,Vellanikkara		
Su Lepto: Kodom Bellur, Uduma, West Eleri, Madikai Con Lento: Nil		Leptospirosis Confirm- Ollur		

NHM-FINANCIAL STATUS

Year	Year wise Budgetary Allocation - Resource Envelope Gol (Rs in Crores)			Expenditure NHM including IM		% Expenditure Against RE - NHM	
	NHM	IM	Total	(Rs in Crores)			
2014-15	417.75	83.37	501.12	469.19		93.63	
2015-16	427.65	83.37	511.02	556.22		108.85	
2016-17	484.36	83.37	567.73	466.88		82.24	
2017-18	564.38	83.37	647.75	531.86		82.11	
2018-19	780.65	302.66	1083.31	914.2		84.39	
2019-20	773.82	302.66	1076.48	906.24		84.19	
2020-21	844.9	381.42	1226.32	1494.1		121.84	
2021-22							
(Provisional)	926.38	381.42	1307.8	1357.55		103.80	

Approvals in ROP & Expenditure

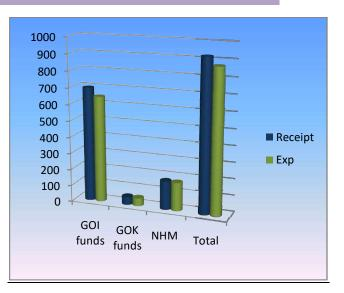


NHM Fund Utilisation 2022-23 (Rs in crores)

NHM	Amount in crores
Resource Envelope	1341.41
Maximum Permissible Resource Envelope	1572.94
PIP submitted (Approval awaiting)	1921.24
Expenditure as on 31.05.22	89.97

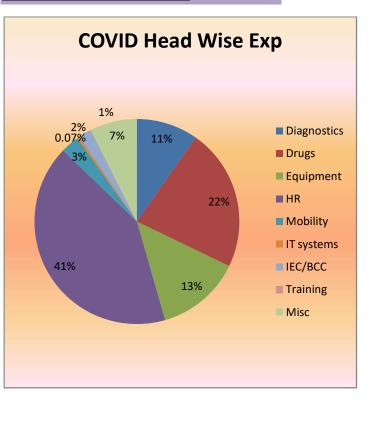
<u>COVID Package funds – ECRP-Phase I</u> (Rs in crores)

			Total	Expen
	Receipt	Receipt	Receipt	diture
Year	GOI	GOK		
2019-20	74.21	49.47	123.68	123.68
2020-21	573.96	(100% CSS)	573.96	573.96
Uncommitte d NHM funds taken for COVID			176.03	176.03
2021-22	48.82	(100% CSS)	48.82	20.12
Total	696.99	49.47	922.49	893.79 (97%)



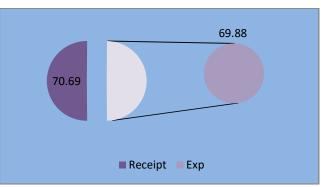
FMR code	Activity Head	Total Expenditure (Rs. In lakhs)	% on total EXP
B.31.1	Diagnostics	9680.55	11
B.31.2	Drugs and supplies	19559.87	22
B.31.3	Equipment	11731.86	13
B.31.4	Temporary HR	36814.54	41
B.31.5	Mobility Support	2569.78	3
B.31.6	IT systems.	491.47	1
B.31.7	IEC/BCC	1720.95	2
B.31.8	Training	62.41	0.07
B.31.9	Misc	6747.84	7
	Total	89379.27	100

COVID Head wise Expenditure



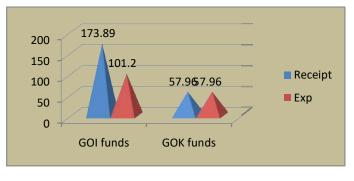
COVID SDRF Funds (Rs in crores)

COVID SDRF Funds (Rs in crores)					
Year Receipt Expenditure					
2020-21	50.69	50.69			
2021-22	20	19.19			
Total	70.69	69.88 (99%)			



COVID-ECRP II (Rs in crores)

2021-22	Receipt	Ехр
GOI funds	173.89	101.20
GOK funds	57.96	57.96
Total	231.85	159.16



Approval and Expenditure under ECRP II (Rs in lakhs)

FM R	Activity / Item of expenditure	Approva l	Expenditu re	%
	Grand Total	28982.00	15916.45	55
	COVID Essential			
S.1	Diagnostics and			
	Drugs	7803.38	1612.31	21
S.2	Ramping up Health Infrastructure with focus on Paediatric care units	13314.65	7877.53	59
	Enhancement of	15514.05	/0/1.33	39
S.3	Human Resources for Health	5403.44	6159.59	114
S.4	IT Interventions - Hospital Management Information System and Tele- Consultations	2315.01	246.16	11
S.8	Capacity Building and Training for ECRP II components	145.52	20.86	14

